

Model Portfolio Risk Level 6

February 2022

Information in this factsheet is at the last valuation point on 28th February 2022 (except where indicated).

Portfolio Overview

Objective: To provide a long-term total return above that of the UK Consumer Price Index (CPI) +3%

Investments: The portfolio will be actively managed and invest in multiple asset classes with a portfolio of collective investment schemes, commodity and property funds.

Strategy: The investment manager has the discretion to weight the portfolio towards any investment type, or geographical region, at any time provided it is compatible with the investment objective, risk parameters and policy of the portfolio as a whole.

Key Facts

OCF

Investment Managers Chris Fernyhough

John Mitchell

Alex Young

Entry Fees None Exit Charge

None

Annual Management Fee (AMC)

0.40% + VAT

Performance Fee

0.77% (In addition to AMC)

Portfolio Manager - Facet

Established in 1979, FACET Investment Management Limited is a provider of investment management services to both individuals and corporate clients. Our multi-asset class portfolios give exposure to a wide variety of opportunities and help to manage risk within portfolios. Historically Facet's model portfolios have consistently outperformed numerous established benchmarks and comparable indices.

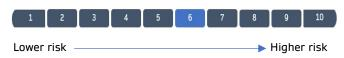
Key Investment Managers

Chris Fernyhough - Chris has over 15 years' experience managing multi-asset portfolios. Prior to becoming Managing Director of FACET, Chris worked at WH Ireland establishing their Bristol office. He also worked at Newland in the wealth management division. He holds a distinction in the PCIAM exam and is a Chartered Wealth Manager as well as holding Chartered FCSI status with the CISI

John Richard Mitchell - John has a career spanning over 40 years in both equities and bonds. He managed risk at Credit Suisse before moving to Royal London where he implemented risk for their first geared fund. John was also involved in the founding of Newland Financial where he was the compliance director.

Alex Young - Alex has been in Financial Services with FACET for 20 years. He is a qualified IFA as well as holding IMC, a certificate in Discretionary Investment Management, a certificate in Securities Advice and Dealing and a diploma in Technical Analysis.

Risk Report



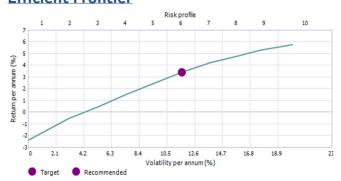
The indicator is based on historical data and may not be a reliable indication of the future risk profile. The lowest category does not mean 'risk free'

Facet Performance**

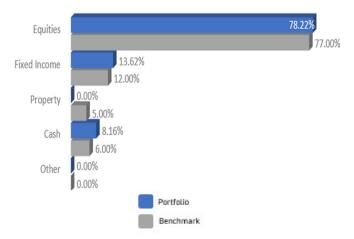


01/03/2012 - 28/02/2022 Data from FE fundinfo202

Efficient Frontier



Fund Breakdown by Asset Class





Top 5 Holdings

Holding	% of Portfolio
MI Chelverton UK Equity Growth	12%
Slater Recovery	12%
Fundsmith Equity	11.5%
BNY Mellon US Equity	9%
LF Miton European Opportunities	6%
	50.5%

Portfolio Manager's Comments

As if to demonstrate that markets can only think about one thing at a time, a month that started with investors obsessing over the threat of higher interest rates, very quickly turned to worry over the consequences of Russia's invasion of Ukraine. Paradoxically, some early commentors suggested that the obviously bad news could, in fact, be good news for markets because the invasion would shelve any plans the US Federal Reserve, Bank of England or European Central Bank would have for raising rates to fight inflation which was already causing concern in December. By the time the major central banks meet in March, and failing a peaceful resolution, the additional factors to be considered will be the falls in stocks and the lowering of interest rate forecasts implied by bond markets. Furthermore, the ensuing flight to safety unsurprisingly saw the US dollar strengthen against all major currencies and the benchmark US dollar index rose 5% and close to a 2-year high - last seen when Covid 19 emerged. As if rising inflation. 7.5% in the USA and 5.5% in the UK, wasn't bad enough, the price of Brent Crude oil raced up to \$100 per barrel with no sign of stopping by month end. Other commodities followed. Metals like nickel and copper rose sharply and soft commodities like wheat and corn were up 20% or more. All these moves threaten to stoke inflation further as costs of production and transportation are quickly passed onto the consumer. The main headlines, however, were dominated by the price of natural gas. While the UK only imports 3% of its natural gas from Russia, the import figure for the EU is nearer 40%. As Germany mulled the halting of the Nord Stream 2 pipeline, and other countries pushed for a full boycott of Russian gas, the price of natural gas rose 3-fold from \$40 to \$120. These combined price rises were good for the UK stock market. given its relatively high weighting towards energy and mining. By comparison with the other major markets of USA (down 3%) and Europe (down 4.3%), the fall in the headline UK stock market of only 0.5% was good by any measure. Long before the invasion of Ukraine, the Bank of England raised interest rates by 0.25% to 0.5%. Whilst the rise in food and energy prices will undoubtedly push UK inflation data higher, it is hard to imagine the Bank doing anything but watching and waiting to see how events unfold in March and beyond. Mindful of the rise in the cost of living being compounded by planned tax hikes, they will not want to make a bad situation worse.

No changes have been made to the portfolio, special care is being taken to monitor any funds that have either Russian investments or are invested in companies that have strong Russian ties. BlackRock Emerging Markets fund currently holds 8.17% in Russian equities as at 31st January 2022. Also being monitored is UBS Global Emerging Markets which hold 12.62% in Russian Equities as at 31st October 2021. This equates to around 1.04% of the total fund.

Portfolio Performance

	Facet Portfolio Risk 6	IA Mixed Investment 20-60% Shares	UK Consumer Price Index + 3%
1m	-2.29	-1.55	N/A
3m	-12.21	-4.11	1.92
6m	-13.80	-4.00	4.79
1yr	-5.99	2.55	8.25
3yr	26.70	14.04	17.29
5yr	31.55	17.73	30.17
10yr	93.26	59.04	63.23

Issued by FACET Investment Management Limited, which is authorised and regulated by the Financial Conduct Authority. FRN: 131372.

Further information is available from:

FACET Investment Management Ltd 2 Charlwood Court County Oak Way Crawley RH11 7XA

Registered in England No 01931757

One month CPI not available

**Using Facet Aviva Risk 3 performance pre-1st March 2020, and Facet Model Portfolio Risk 6 post 1st March. This is due to Facet only running risk models 1-4 as opposed to the new 1-10 risk models available now.

IMPORTANT INFORMATION This document has been produced by FACET Investment Management Limited for information only and represents the views of the investment manager at the time of writing. It should not be construed as Investment Advice. No investment decisions should be made without first seeking advice. The Model Portfolio Risk Level 6 is managed by Facet Investment Management Limited, which is authorised and regulated by the Financial Conduct Authority. Before making an investment, you should ensure that you have read and understood the relevant Key Investor Information documents, for all the underlining funds within the portfolio

Slight deviations in the underlying assets for this portfolio may be required subject to availability of investments on the investment platform you are with. Not all platforms have our preferred investment choices available. In this instance, appropriate substitutions will be made.

WARNINGS The Model Portfolio Risk Level 6 is subject to normal stock market fluctuations and other risks inherent in such investments. The value of your investment and the income derived from it can go down as well as up, and you may not get back all the money that you invested. Investments in overseas equities may be affected by changes in exchange rates, which could cause the value of your client's investment to increase or diminish. You should regard their investment as medium to long term. Past performance is not a guide to future performance. Every effort is taken to ensure the accuracy of this data, but no warranties are given. Some of the funds within the portfolio could in exceptional circumstances be subject to a temporary suspension.

All performance figures are cumulative and do not include external or FACET charges

The models are available on a range of platforms and as such holdings, charges and performance may vary

The ongoing charges figure (OCF) show is correct as at the date of this factsheet but will vary in future depending on the holdings within the Model. Portfolio Expense - The portfolio expense is calculated using the weighted value of the Ongoing Costs Ex Ante of the portfolio constituents. Where the Ongoing Costs Ex Ante is not available the OCF is used, and where this is not available the TER is used