

Model Portfolio Risk Level 5

September 2021

Information in this factsheet is at the last valuation point on 30th September 2021 (except where indicated).

Portfolio Overview

Objectipve: To provide a long-term total return above that of the UK Consumer Price Index (CPI) +2%

Investments: The portfolio will be actively managed and invest in multiple asset classes with a portfolio of collective investment schemes, commodity and property funds.

Strategy: The investment manager has the discretion to weight the portfolio towards any investment type, or geographical region, at any time provided it is compatible with the investment objective, risk parameters and policy of the portfolio as a whole.

Key Facts

Investment Managers Chris Fernyhough
John Mitchell

Alex Young

Entry Fees None Exit Charge None

Fund Management Fee 0.40% + VAT

Performance Fee None

Portfolio Manager - Facet

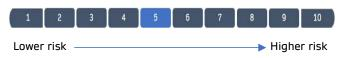
Established in 1979, FACET Investment Management Limited is a provider of investment management services to both individuals and corporate clients. Our multi-asset class portfolios give exposure to a wide variety of opportunities and help to manage risk within portfolios. Historically Facet's model portfolios have consistently outperformed numerous established benchmarks and comparable indices.

Key Investment Managers

Chris Fernyhough - Chris has over 15 years' experience managing multi-asset portfolios. Prior to becoming Managing Director of FACET, Chris worked at WH Ireland establishing their Bristol office. He also worked at Newland in the wealth management division. He holds a distinction in the PCIAM exam and is a Chartered Wealth Manager as well as holding Chartered FCSI status with the CISI

John Richard Mitchell - John has a career spanning over 40 years in both equities and bonds. He managed risk at Credit Suisse before moving to Royal London where he implemented risk for their first geared fund. John was also involved in the founding of Newland Financial where he was the compliance director.

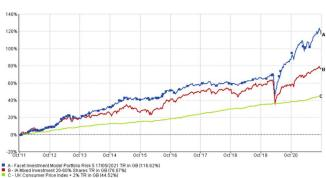
Risk Report



The indicator is based on historical data and may not be a reliable indication of the future risk profile. The lowest category does not mean 'risk free'

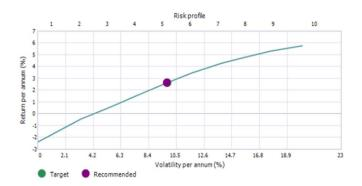
Facet Performance**

ricing Spread: Bid-Bid • Data Frequency: Daily • Currency: Pounds Sterlin

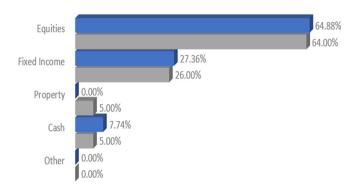


30/09/2011 - 30/09/2021 Data from FE fundinfo 20:

Efficient Frontier



Fund Breakdown by Asset Class





Top 5 Holdings

| Holding | % of Portfolio |
|--------------------------------|----------------|
| MI Chelverton UK Equity Growth | 12% |
| CFP UK Buffettology General | 12% |
| Fundsmith Equity | 10.5% |
| Baillie Gifford American | 10.5% |
| AXA Sterling Corporate Bond | 8% |
| | 53% |

Portfolio Manager's Comments

The US stock market was down over 4.7% in September and, not surprisingly, as we saw over the summer months, other developed markets in the UK and Europe followed suit as the factors affecting investor confidence have been global in nature. Firstly, the prospect of rising inflation has been bugging stock and bond markets since the beginning of the year. The September headline inflation rate rose again to an annualised 4.3% - the highest in 30 years. This was broadly in line with market expectations but the big question remains as to whether the rise in inflation is transient, as the Federal Reserve appears to believe, or here to stay long enough to force a hike in interest rates. Right at the end of August, The Federal Reserve reiterated their intention to start reducing their quantitative easing in the fourth quarter, or possibly early 2022, and also indicated that rates could rise to 1.75% in 2024. The immediate reaction of stock and bond markets was quite muted but sentiment worsened throughout the month as both the stock and bond market voted with their feet. The 10-year Treasury yield, the main benchmark for future interest rate expectations, rose from 1.25% to 1.53% by month end – indicating that markets are concerned that inflation may be with us longer than the US central bank believes. Similar concerns were evident in the UK as the 10-year Gilt yield rose from 0.62% to 0.93%. Owing partly to the difference in the relative moves of both, the US dollar strengthened against Sterling by a few cents to end the month at \$1.34. This had the commonly seen effect of supporting the UK stock market, where 60% of companies have US dollar earnings, and the monthly fall was limited to 0.89%; significantly outperforming US and European peers. However, other factors weighing on Sterling was the deteriorating view, in the eyes of foreign investors, on some of the supply chain problems, as well as political friction with the EU, which persist despite the UK Governments insistence that they are temporary and fixable. There is a growing expectation that the second quarter GDP print of +5.5% may prove to be a high-water mark for quarters three and four. In Europe, the German elections were an interesting distraction, marking as it did the end of Angela Merkel's 16 years as Chancellor, However, the result. planted firmly in the political centre, means that the appointment of a replacement could take some time, and markets quickly dismissed the result as having any major impact for the foreseeable future. Looking forward into October, all eyes will be focused on the US third quarter earnings season – by far the most important of the year - when investors will see how the world's leading economy has fared over the summer and what companies expect for the fourth quarter, Christmas and beyond.

No amendments were made to the portfolios. However, Bailie Gifford American, BlackRock Emerging Markets and Comgest Growth Japan remain on our Watchlist

Portfolio Performance

| | Facet Portfolio Risk 5 | IA Mixed Investment 20-60% Shares | UK Consumer Price Index + 2% |
|------|------------------------------|--|---------------------------------------|
| 1m | -1.66 | -1.41 | 0.89 |
| 3m | 1.05 | 0.79 | 1.06 |
| 6m | 8.30 | 4.31 | 3.79 |
| 1yr | 15.27 | 11.97 | 4.63 |
| 3yr | 35.52 | 15.28 | 11.43 |
| 5yr | 42.75 | 25.63 | 22.22 |
| 10yr | 116.63 | 76.07 | 44.52 |

Issued by FACET Investment Management Limited, which is authorised and regulated by the Financial Conduct Authority. FRN: 131372.

Further information is available from:

FACET Investment Management Ltd 2 Charlwood Court County Oak Way Crawley RH11 7XA

Registered in England No 01931757

**Using Facet Aviva Risk 2 performance pre-1st March 2020, and Facet Model Portfolio Risk 5 post 1st March. This is due to Facet only running risk models 1-4 as opposed to the new 1-10 risk models available now.

IMPORTANT INFORMATION This document has been produced by FACET Investment Management Limited for information only and represents the views of the investment manager at the time of writing. It should not be construed as Investment Advice. No investment decisions should be made without first seeking advice. The Model Portfolio Risk Level 5 is managed by Facet Investment Management Limited, which is authorised and regulated by the Financial Conduct Authority. Before making an investment, you should ensure that you have read and understood the relevant Key Investor Information documents, for all the underlining funds within the portfolio

Slight deviations in the underlying assets for this portfolio may be required subject to availability of investments on the investment platform you are with. Not all platforms have our preferred investment choices available. In this instance, appropriate substitutions will be made.

WARNINGS The Model Portfolio Risk Level 5 is subject to normal stock market fluctuations and other risks inherent in such investments. The value of your investment and the income derived from it can go down as well as up, and you may not get back all the money that you invested. Investments in overseas equities may be affected by changes in exchange rates, which could cause the value of your client's investment to increase or diminish. You should regard their investment as medium to long term. Past performance is not a guide to future performance. Every effort is taken to ensure the accuracy of this data, but no warranties are given. Some of the funds within the portfolio could in exceptional circumstances be subject to a temporary suspension.